

Makeup Artist: @dsaladbar01

Mehron, Inc.
Chestnut Ridge, NY 10977

Mehron Ltd. London EC1M 4BH

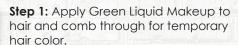
Mehron EU, NL-2622LB-6

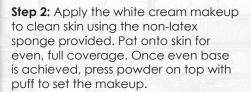
www.mehron.com

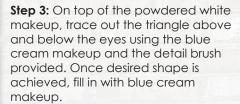
Made in USA



## LOOK 1







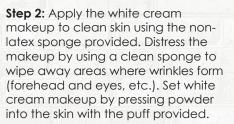
**Step 4:** Use the detail brush provided to outline the eyebrows, nose, and mouth with the red cream makeup and then fill in.

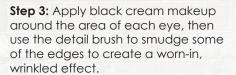


**Step 5:** To lock in your look, press powder on top of the eye, nose, and mouth designs using the powder puff.

## LOOK 2

**Step 1:** Apply Green Liquid Makeup to hair and comb through for temporary hair color. (*Pictured in Step 1 of LOOK 1*)





**Step 4:** Use the detail brush and the red cream shade to outline the lips then extend the lip line outward to create a grin. Smudge edges to create wound FX, then apply a small amount of the black cream to the center of the red to create depth to the wound.

**Step 5:** To lock in your look, press powder on top of the eyes and mouth designs using the powder puff.

**REMOVAL** – Remove cream makeup by using soap and water. Patch test recommended before application.







